

Updating Your Ethnicity and Race

Ethnicity and race information is requested under the authority of 42 U.S.C. Section 2000e-16 and in compliance with the Office of Management and Budget's 1997 Revisions to the Standards for the Classification of Federal Data on Race and Ethnicity.

This information is used as necessary to plan for equal employment opportunity throughout the Federal government. It is also used by the U. S. Office of Personnel Management or employing agency maintaining the records to locate individuals for personnel research or survey response and in the production of summary descriptive statistics and analytical studies in support of the function for which the records are collected and maintained, or for related workforce studies.

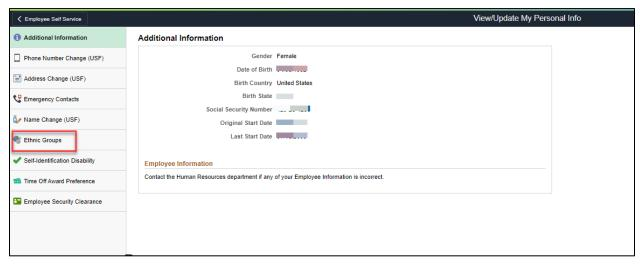
Please refer to the <u>SF-181, Ethnicity and Race Identification</u>, when updating your ethnicity and race in HR Links.

1. From the HR Links homepage, select the View/Update My Personal Info Tile.

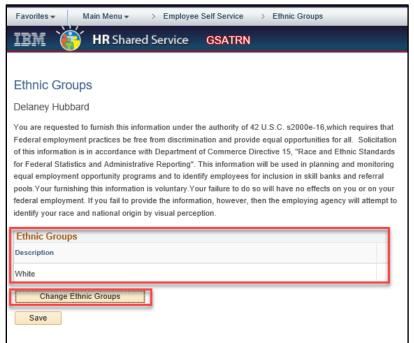


2. From the View/Update My Personal Info page, select Ethnic Groups.





3. Your current ethnic group will display. If you'd like to update your ethnic group, select **Change Ethnic Groups.**

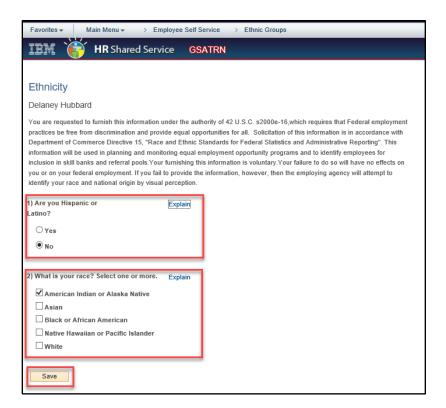


1. Click **Yes** to the acknowledgement.





2. Respond to the questions, "1) Are you Hispanic or Latino, and 2) What is your race? Select one or more." Select **Save**.



3. You'll see a confirmation message saying your update saved successfully. Select OK.

